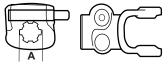
#### 2600 Series

#### **Tractor Yokes Quick Disconnect** Pin Type (Tractor end use only)



Stock Number	A Bore	Spline	Pin Repair Kit
S.26-5321	1 3/8"	6	S.56-1857
S.26-5319	1 3/8"	21	S.56-1857

### Tractor Yokes Quick Disconnect **Collar Type**



Stock Number	A Bore	Spline	Collar Repair Kit
S.126-5306	1 3/8"	6	S.56-3001
S.126-5325	1 3/8"	21	S.56-3001

### Cross & Bearing Kit External Lock



Stock Number	Bearing	Length	
S.200-2600	1 3/8"	4 3/16"	

#### Tube 2 3/4" Round



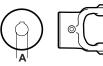
Stock Number	Length	Fits Tube
S.70-2750	6'	2 3/4" (.109 Wall)

#### **Tube Weld Yoke** with Bearing Groove 2" Round



Stock Number	A Bore	Fits Tube
S.26-5155	2" (.109 Wall)	2 3/4" (.109 Wall)

### Implement Yoke -Round Bore With Keyway & **Set Screw**



Stock Number	A Bore	Standard Keyway
S.26-5118	1 3/84"	5/16"
S.26-5119	1 1/2"	3/8"
S.26-5131	1 3/4"	3/8"

## Spline Bore -With 21/64" Pin Hole





Stock Number	A Bore	Spline
S.26-5138	1 3/8"	6

# Shaft Weld Yoke Square Bore





Stock Number	A Bore
S.26-5148	1 15/16"

Shaft -1 5/16" Square

Stock Number

S.400-0021





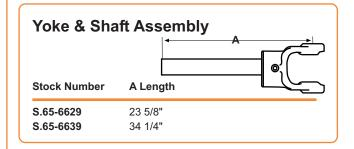
Slip Sleeve -1" x 1 1/8" Rectanglular

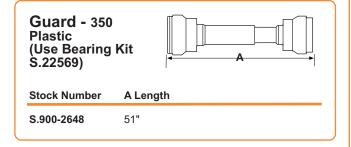


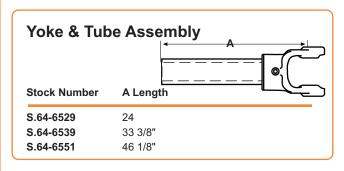


Stock Number	A Bore	Length	Fits Tube Size
S.500-2600	1 5/16"	5'	2 3/4" (.109 Wall)

#### 2600 Series









Special Shaft No	Special Shaft Record